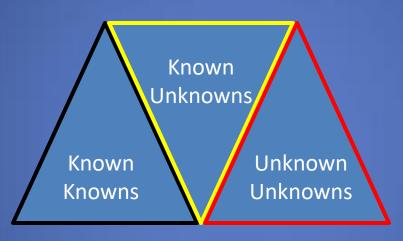
## Offensive Line Fundamentals from 4<sup>th</sup> through 8<sup>th</sup> Grade



## Tonight's Objective





#### Offensive Line Mindset

# IAM

TWO MOST POWERFUL WORDS,
FOR WHAT YOU PUT AFTER THEM SHAPES YOUR REALITY.

IMPORTANT

PARTOFA PACK

THE AGGRESSOR

A SMART PLAYER

TOUGH

## HARD WORKING

A SERVANT

## Accountability



Our players will place importance on what we praise.

### Accountability



The 1-2-3 numbering system.

## Accountability



The Hustle/Loaf System

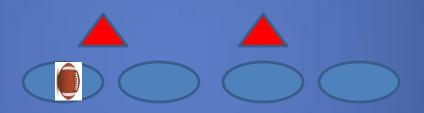
# Match Your Offensive Philosophy – Stance and Splits



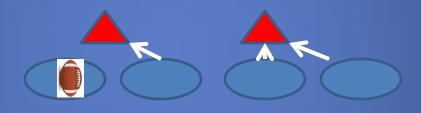
## Match Your Offensive Philosophy-Blocking Rules

- GOD
- GOOD/GOO
- GOB/GOL
- TKO/SAB

## **GOD Blocking**



## **GOD Blocking**



## Flexibility





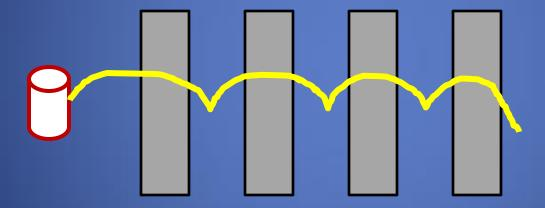
### Footwork



### **Footwork Drills**

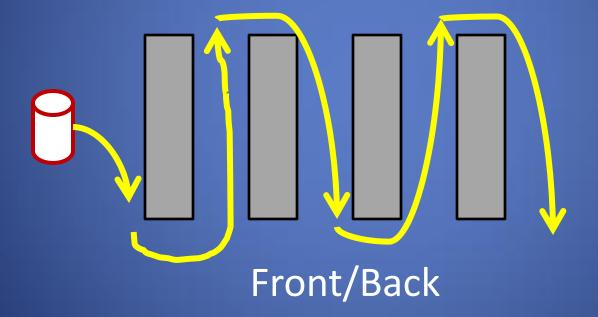


#### Footwork Drills



One Foot Two Feet

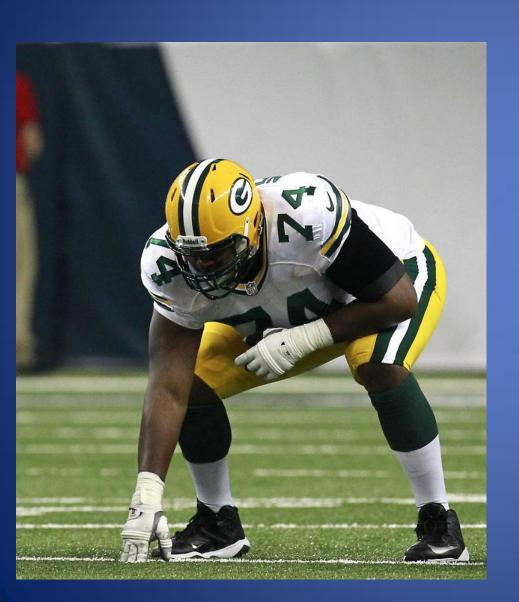
#### Footwork Drills



### Stance




#### Stance




No ballerinas
Outhouse
Eyeball
Paper

# Stance – Flat back to Slightly Downhill



## Stance – Six Directions



## Two-point Stance



#### Center Stance





#### **BAD STANCE**





#### Four-Point Stance



## Splits



## Drills



## Power Scheme Drills – One Step/Two Step Drills









### Power Scheme Drills - Sumo



# Power Scheme Drills - Hippo





#### Zone Scheme Drills

# Two Step Drills Sumo Drill

### Zone Scheme – Board Drills





Coach Chennis Berry Offensive Line Drill Tape: Inside Zone techniques broken down and detailed according to the style of Coach Chennis Berry, Offensive Line Coach/ Co-Offensive Coordinator at Howard University.

### Zone Scheme – Combo Drills









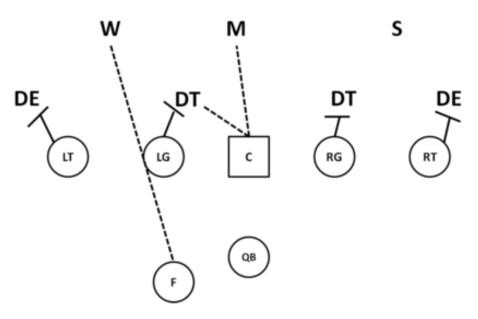
#### Pass Protection

## What scheme are you running?

```
Man-on-Man (Big on Big)
Slide Protection
Combination
Rule-based (GOO)
Hinge
Quick
```

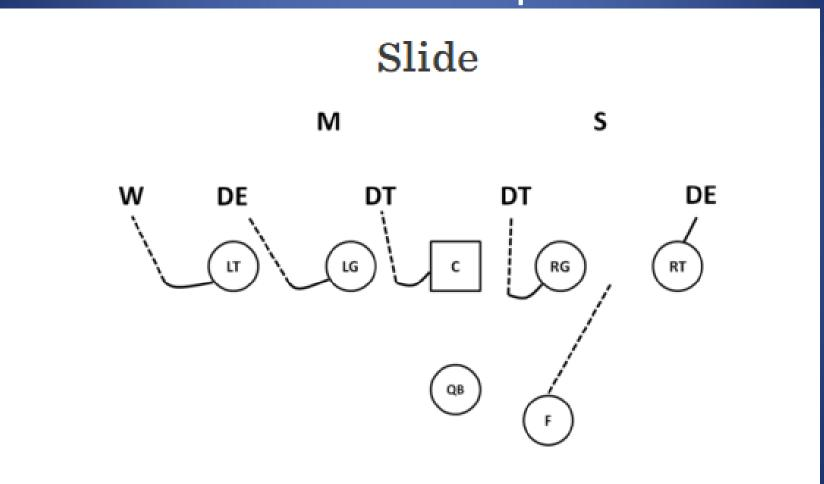
# Pass Protection Man/Big on Big

Big On Big (B.O.B)

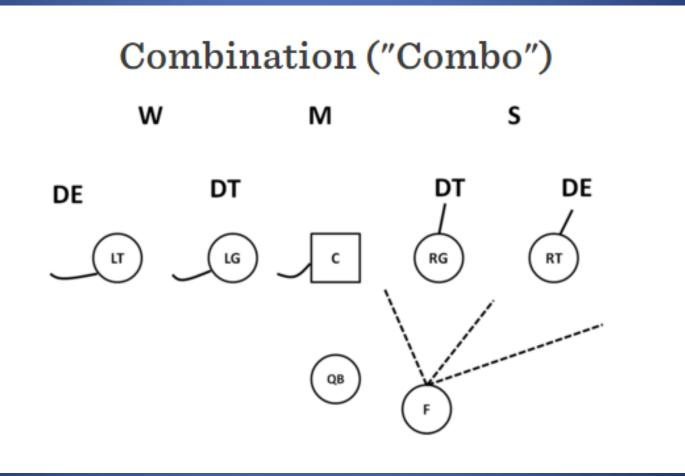


Obviously lineman will not move forwards during pass blocking, the assignments are just easier to see and comprehend when drawn this way.


# Pass Protection Slide or Gap

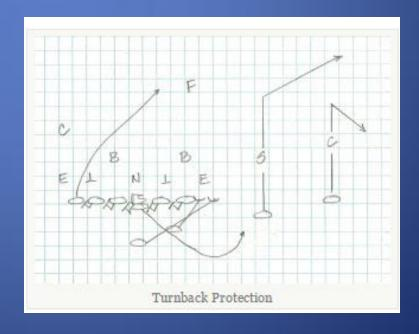


# Pass Protection Combination



# Pass Protection Slide or Hinge





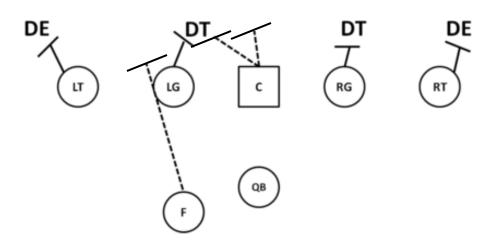
# Pass Protection Quick

Big On Big (B.O.B)

w

M

S




Obviously lineman will not move forwards during pass blocking, the assignments are just easier to see and comprehend when drawn this way.

### Kick Slide on Air



YouTube – Power Step Kick Step Cone Drill – Football Tutorials

### Mirror Drill




YouTube – Offensive Line Agility Drills – Coach Ryan

### Attack the Post




YouTube – Offensive Line Agility Drills – Coach Ryan

#### Kick Slide Three Man Punch




YouTube – Power Step Kick Step Cone Drill – Football Tutorials

#### Resources









### Contact Me

Email: jentshoe@yahoo.com

Twitter: J\_Clint